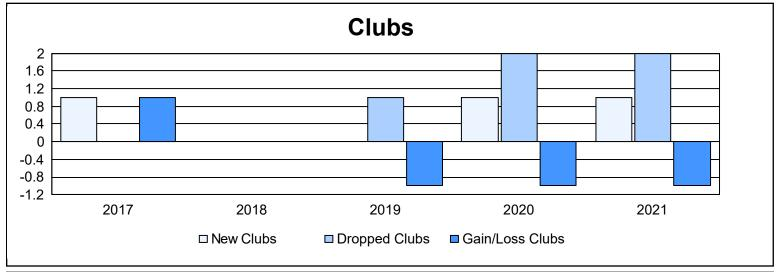
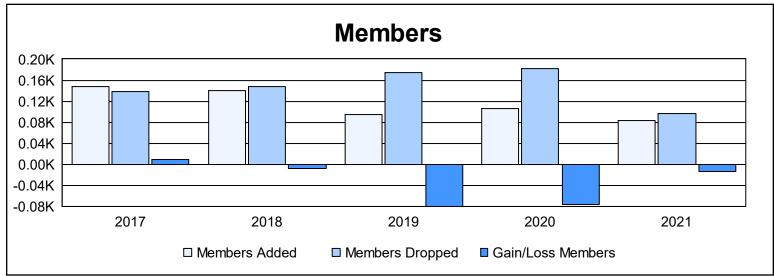
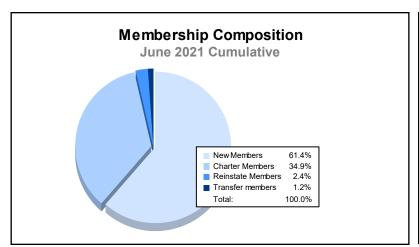
District 20 Y

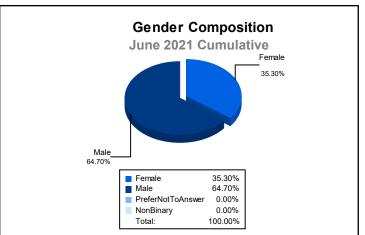
As of June 2021 Cumulative

Year	New Clubs	Dropped Clubs	Gain/ Loss Clubs	New Members	Charter Members	Reinstate Members	Transfer Members	Total Member Added	Total Members Dropped	Gain/ Loss Members
2016-2017	1	0	1	114	27	4	3	148	139	9
2017-2018	0	0	0	129	1	7	3	140	148	-8
2018-2019	0	1	-1	78	0	10	7	95	175	-80
2019-2020	1	2	-1	66	24	2	13	105	181	-76
2020-2021	1	2	-1	51	29	2	1	83	97	-14
Average	1	1	0	88	16	5	5	114	148	-34









MBR0065 Page 2 of 2 8/17/2021 9:42:16AM